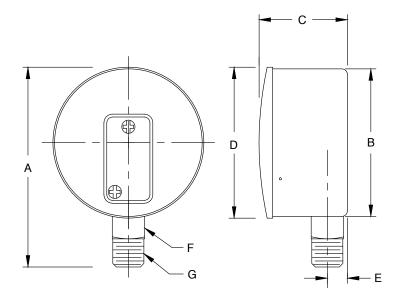
LOW PRESSURE GAUGE MODELS LPB AND LPSS

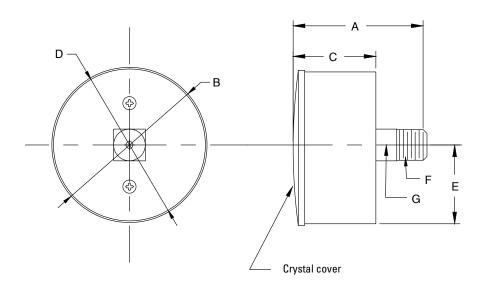
Illustrated model: 250LPB15W0





Illustrated model: 251LPB





Specifications				
Case:	Steel, painted black for LPB / 304 stainless steel for LPSS			
Dial:	White aluminum, H ₂ O or psi graduations in black, oz or kPa in blue			
Cover and lens:	Snap-in polycarbonate for 2 $\frac{1}{2}$ in (63 mm), 304 stainless steel bayonet and polycarbonate lens for 4 in (100 mm)			
Pointer:	Aluminum, painted black			
Connection:	¼ in nptm bottom or center back, brass for LPB / 316 stainless steel for LPSS			
Wetted parts:	Brass for LPB / 316 stainless steel for LPSS			
Capsule diaphragm:	Phosphor bronze for LPB / stainless steel for LPSS			
Ambient temperature:	-40 to 150°F / -40 to 65°C			
Operating pressure:	Maximum 75 % of full scale value			
Overpressure limit:	25% over full scale value.			
Accuracy:	ASME B40.100(B40.1), Grade B ± 2 %			

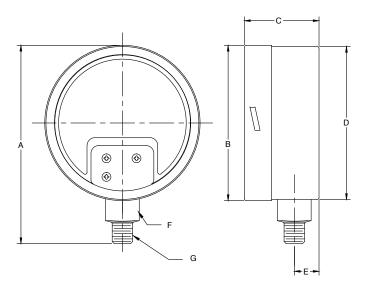
Applications

Ideal gauge for low pressure measurement of fluids and gases both corrosive and non-corrosive. Used in refineries, paper mills, water treatment plants, etc.

LOW PRESSURE GAUGE (CONTINUED) MODELS LPB AND LPSS

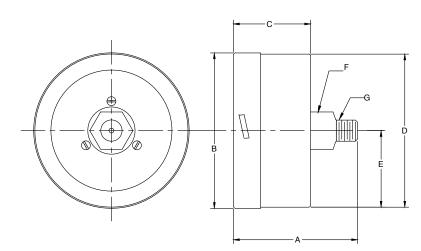
Illustrated model: 400LPSS





Illustrated model: 401LPSS





	Dimensions as per diagram								
Model	Ø	Connection	Α	В	С	D	E	F	G
OEOL DD	250LPB 2.5 in bottom (63 mm)	3.45 in	2.63 in	1.55 in	2.57 in	0.33 in	9/16 flat	¼ in npt	
ZOULPB		DOTTOM	(87.6 mm)	(66.1 mm)	(39.4 mm)	(65.2 mm)	(8.4 mm)	(14 mm)	
0001 000	2.5 in	bottom	3.57 in	2.63 in	1.55 in	2.57 in	0.33 in	9/16 flat	¼ in npt
250LP35	250LPSS (63 mm)		(90.7 mm)	(66.1 mm)	(39.4 mm)	(65.2 mm)	(8.4 mm)	(14 mm)	
0F4LDD	2.5 in	center back	2.44 in	2.63 in	1.55 in	2.57 in	1.29 in	9/16 flat	1/4 in npt
251LPB	(63 mm)		(62 mm)	(66.1 mm)	(39.4 mm)	(65.2 mm)	(32.8 mm)	(14 mm)	
0511 000	2.5 in	center back	2.36 in	2.63 in	1.55 in	2.57 in	1.26 in	9/16 flat	¼ in npt
251LP33	251LPSS (63 mm)		(59.9 mm)	(66.1 mm)	(39.4 mm)	(65.2 mm)	(32 mm)	(14 mm)	
4001 000	4 in	bottom	5.05 in	3.96 in	1.94 in	3.98 in	1.63 in	7/8 flat	¼ in npt
400LPSS	(100 mm)		(128 mm)	(99 mm)	(49.2 mm)	(101 mm)	(41.4 mm)	(22.2 mm)	
4011 DCC	4 in	center back	3.19 in	3.96 in	1.94 in	3.98 in	1.63 in	15/16 in Hex	¼ in npt
401LPSS	(100 mm)		(81 mm)	(99 mm)	(49.2 mm)	(101 mm)	(41.4 mm)	(24.2 mm)	

LOW PRESSURE GAUGE 2 1/2 in (CONTINUED)

MODEL LPB

To order, use the code in the corresponding column

Size	2 1/2 in (63 mm) steel				
Case					
Connection	1/4 in nptm brass bottom	1/4 in nptm brass center back			
Range					
0 to 15 in H ₂ O (vacuum)	250LPB-15WV	251LPB-15WV			
0 to 32 in H ₂ O (vacuum)	250LPB-32WV	251LPB-32WV			
0 to 55 in H ₂ O (vacuum)	250LPB-55WV	251LPB-55WV			
0 to 100 in H ₂ O (vacuum)	250LPB-100WV	251LPB-100WV			
0 to 15 in H ₂ O/oz (pressure)	250LPB-15W0	251LPB-15W0			
0 to 32 in H ₂ O/oz (pressure)	250LPB-32W0	251LPB-32W0			
0 to 55 in H ₂ O/oz (pressure)	250LPB-55W0	251LPB-55W0			
0 to 100 in H ₂ O/oz (pressure)	250LPB-100W0	251LPB-100W0			
0 to 200 in H ₂ O/oz (pressure)	250LPB-200W0	251LPB-200W0			
0 to 5 psi/kPa (pressure)	250LPB-5PSI	251LPB-5PSI			
0 to 10 psi/kPa (pressure)	250LPB-10PSI	251LPB-10PSI			
37 Mbar (W0) (pressure)		251LPB-37Mb			
150 Mbar (vacuum)		251LPB-150Mb			

Low pressure gauge with U-clamp available upon request.

STAINLESS STEEL LOW PRESSURE GAUGE

MODEL LPSS

To order, use the code in the corresponding column

Size	2 1/2 in	(63 mm)	4 in (100 mm)				
Case	304 stainless steel						
	1/4 in nptm						
Connection	bottom	center back	bottom	center back			
	316 stainless steel						
Range							
0 to 15 in H ₂ O (vacuum)	250LPSS-15WV	251LPSS-15WV	400LPSS-15WV	401LPSS-15WV			
0 to 32 in H ₂ O (vacuum)	250LPSS-32WV	251LPSS-32WV	400LPSS-32WV	401LPSS-32WV			
0 to 55 in H ₂ O (vacuum)	250LPSS-55WV	251LPSS-55WV	400LPSS-55WV	401LPSS-55WV			
0 to 100 in H ₂ O (vacuum)	250LPSS-100WV	251LPSS-100WV	400LPSS-100WV	401LPSS-100WV			
0 to 15 in H ₂ O/oz (pressure)	250LPSS-15W0	251LPSS-15W0	400LPSS-15W0	401LPSS-15W0			
0 to 32 in H ₂ O/oz (pressure)	250LPSS-32W0	251LPSS-32W0	400LPSS-32W0	401LPSS-32W0			
0 to 55 in H ₂ O/oz (pressure)	250LPSS-55W0	251LPSS-55W0	400LPSS-55W0	401LPSS-55W0			
0 to 100 in H ₂ O/oz (pressure)	250LPSS-100W0	251LPSS-100W0	400LPSS-100W0	401LPSS-100W0			
0 to 200 in H ₂ O/oz (pressure)	250LPSS-200W0						
0 to 5 psi/kPa (pressure)	250LPSS-5PSI	251LPSS-5PSI	400LPSS-5PSI 401L				
0 to 10 psi/kPa (pressure)	250LPSS-10PSI	251LPSS-10PSI	400LPSS-10PSI	401LPSS-10PSI			

Low pressure gauge with U-clamp available upon request.